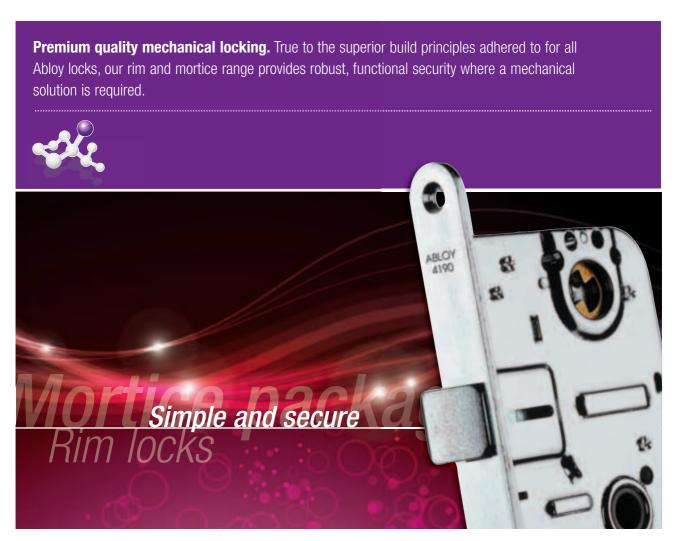


## **ABLOY** RIM AND MORTICE LOCKS



**VERSION: AUGUST-11** 

Uniclass	
L418181	
CI/SfB	
(31.59)	Xt7

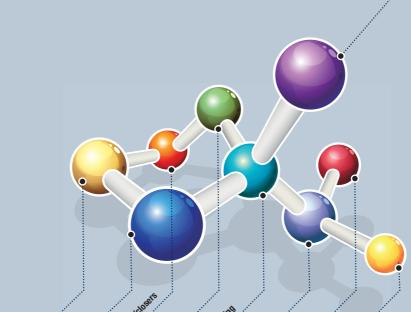
An ASSA ABLOY Group brand ASSA ABLOY

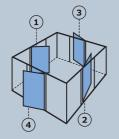
### Integrated door control solutions... it's in our DNA

Abloy UK are a leading provider of rim and mortice locks in the UK and Ireland and we are pleased to welcome you to this catalogue of our products.

Mechanical locking forms just part of our total service, with a wide range of products and capabilities that integrate perfectly - like our molecular diagram below - to provide a complete door security and functionality solution. There is a catalogue for every category below and you can find our products online at www.abloy.co.uk.

To gain advice or expertise with planning, specification and implementation of any door solution, call us on +44 (0)1902 364500.



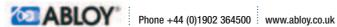


The correct hand of a door can be selected using this diagram. Standing inside the box looking out, choose your door hand from 1 to 4, determined by the hinge side and if the door opens inwards or outwards.



#### The key flag logo confirms that ABLOY® products have a Finnish origin

Finnish-made ABLOY® products are known worldwide for their high quality and performance; globally ABLOY® is the leader in high quality locking solutions. You can be confident that the products in this catalogue have been manufactured in Finland to the highest standards.





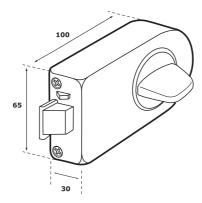
#### RI series

### General

#### Rim locks for wooden doors

- Lockcase and strike: black nickel finish
- Complete with cylinder, strike and door pull (where applicable)
- Alternative strikes available



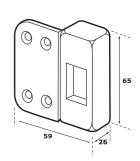




#### **RI410**

Strike for use on inward opening doors







#### **RI010**

- Automatic deadlocking
- Bolt retained by pressing into lockcase
- Released by inside turn
- Available in Protec/Novel only

#### Pack includes

Lockcase: RI1211 Cylinder: CY053 Door pull: 411384 Strike: RI410



### **RI213**

- Non deadlocking
- Bolt cannot be retained in lockcase
- Use with electric strikes

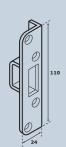
#### Order as separate items:

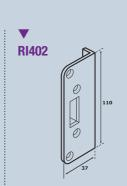
Lockcase: RI213 Cylinder: CY053 Door pull: 411384 Strike: RI410

#### Strike plates

for RI series rim locks







4690

Strike

### 4190 series

Automatic deadlocking mortice locks for wooden doors

For use with handles

#### **Features**

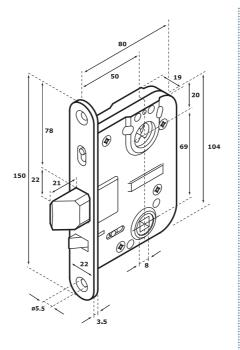
- Deadlocking bolt
- Snib on forend controls function (2 position options):
  - 1. Deadlocking
  - 2. Non-deadlocking handle operation
- Anti-tamper version available (4190T)
- Rebate sets available (see page 19)
- Available with single pole microswitch
- Supplied with strike (ref: 4690)
- For use with 6/007 or 60-0519-PSS handles (not included) Please see page 18

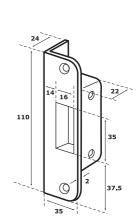
#### Finish

Chrome standard

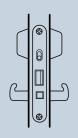








#### Lock packages



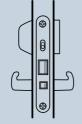
2390

Lockcase 4190

Double cylinder CY002

Strike 4690

60-0519 handle required



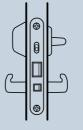
2490

Lockcase 4190

Cylinder outside/ blanking plate inside CY016/Plate 1

Strike 4690

60-0519 handle required



2590

Lockcase 4190

Cylinder outside/ thumbturn inside CY001

Strike 4690

60-0519 handle required



#### 4194E series

Automatic deadlocking mortice lock for wooden doors - inside handle operation

#### **Features**

- Automatic deadlocking
- Permanent exit via inside handle
- Rebate sets available (see page
- Package includes lockcase, cylinder, strike and handle
- Supplied with strike (ref: 4690)
- Suitable for use on fire route doors when used with correct hardware
- Complies with EN1125 when used with PBE-001

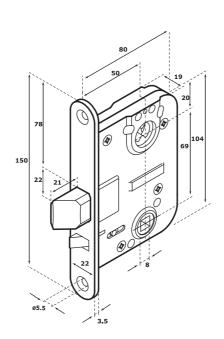
#### Finish

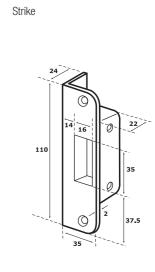
Chrome standard

#### Rebate kits

Reb1 and Reb3

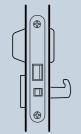






4690





### 2590FP

Lockcase 4194E

Cylinder outside/ blanking plate inside CY016/Plate 1

Strike 4690

Handle 60-0219-PSS



#### 4195 series

#### Automatic deadlocking mortice locks for wooden doors

#### Features

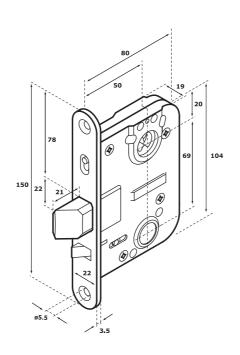
- Bolt deadlocks automatically
- Snib on forend controls function (2 position options):
  - 1. Deadlocking
  - 2. Bolt retained in lockcase
- Anti-tamper version available (4195T)
- Supplied with strike (ref: 4690)
- Rebate sets available (see page 19)
- Not suitable for use on fire route doors

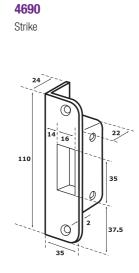
#### Finish

Chrome standard

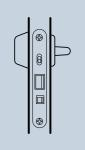








### Lock packages



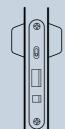
#### 2295

Lockcase 4195

Cylinder outside/ thumbturn inside CY001

Strike 4690

\*Please note this package does not comply with escape standards



### 2195

Lockcase

4195 Double cylinder CY002

Strike 4690



### 2495

Lockcase 4195

Cylinder outside/ blanking plate inside CY016/Plate 1

#### 4197 series

#### Non-deadlocking mortice locks for wooden doors

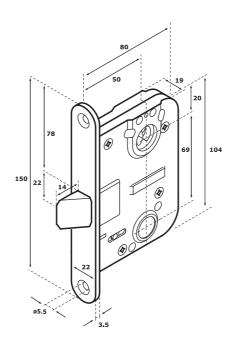
#### **Features**

- Non-deadlocking bolt
- Non holdback/always locking
- Can be used with electric strikes (for example effeff Profix range)
- Rebate sets available (see page 19)
- Not suitable for use on fire route doors
- Supplied with strike (ref: 4690)

#### Finish

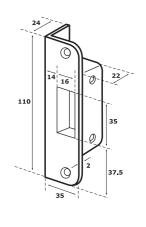
Chrome standard



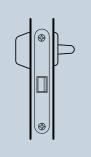




Strike







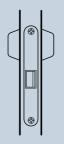
### 2297

Lockcase 4197

Cylinder outside/ thumbturn inside CY001

Strike 4690

\*Please note this package does not comply with escape standards



## 2197

Lockcase 4197

Double cylinder CY002

Strike 4690



### 2497

Lockcase 4197

Cylinder outside/ blanking plate inside CY016/Plate 1

Automatic deadlocking latches for narrow stile doors - for use with handles

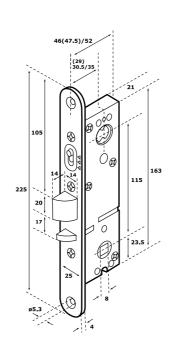
#### **Features**

- Snib on forend controls function (3 position options):
- 1 Deadlocking
- 2 Non-deadlocking handle operation
- 3 Bolt retained in lockcase
- Suitable for use with 60-1119-PSS or 3-20/0648-PSS handles (not included) Please see page 18.
- Backset: 29mm as standard (30.5mm and 35mm special order)
- Not suitable for use on fire route
- Supplied with strike (ref: 4613)

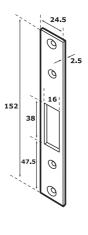
Chrome standard

4922 Lockcase

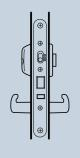




4613 Strike



#### Lock packages



2522

Lockcase 4922

Cylinder outside/ thumbturn inside CY066

Strike 4613

60-0519 handle required

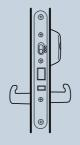
2322

Lockcase 4922

Double cylinder CY067

Strike 4613

60-0519 handle required



2622

Lockcase 4922

Inside Cylinder CY068

Strike 4613

60-0519 handle required

#### 4956 series

#### Mortice deadlocks for narrow stile doors

#### **Features**

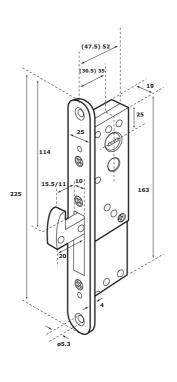
- Key operated deadlocking
- · Case hardened steel hookbolt
- Available with single pole microswitch
- One way action
- Two way action available (LC307)
- Supplied with strike (ref: 4655)
- Backset: 30.5mm as standard (35mm special order)
- Not suitable for use on fire route doors

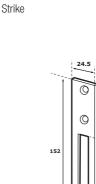
#### Finish

Chrome standard









4655

### Lock packages

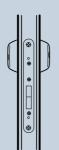


### 2456

Lockcase

Outside cylinder CY063

Strike 4655



## 2356

Lockcase

Double cylinder CY065

Strike 4655



## 2656

Lockcase 4956

Inside Cylinder CY064

#### LC211 series

Mortice deadlocks for wooden doors

Protec, Novel (single cylinder only)

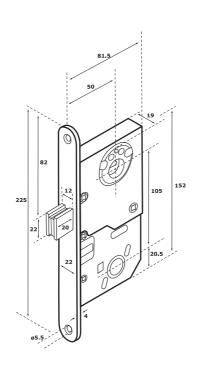
#### **Features**

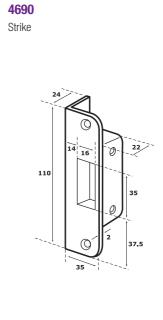
- Key operated deadlocking
- Case hardened steel bolt
- Available with single pole microswitch
- Supplied with strike (ref: 4690)
- Two way action
- Not suitable for use on fire route doors

#### Finish

Chrome standard









Lock packages



### 2211

Lockcase

Cylinder/thumbturn CY201/6407

Strike 4690

\*Please note, this package does not comply with escape standards



### 2111

Lockcase LC211

Double cylinder CY040





#### LE180 Series

Automatic deadlocking escape lock for wooden doors

Suitable for fire doors

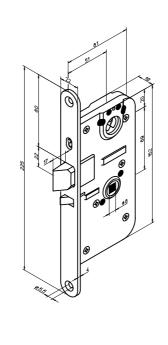
EN179 and EN1125 compliant

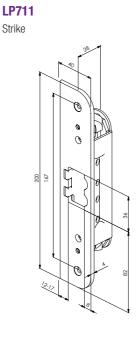
The lock is opened from outside with key only and from inside with lever handle, push pad or panic bar

- Lever handle function
- Split spindle
- Deadlocking, latchbolt protrudes 17 mm when door closed
- In day use latchbolt protrudes 14 mm (handle use only)
- Available in ABLOY® hand 1,2,3 and 4









Strike	LP711		
Cylinder	CY037-PT-PC-DF		
Handle set	3-20/032(pr) inc split spindle for 44-61mm door		
EN179 solution	3-20/032(pr) inc split spindle with PPE001		
EN1125 solution			
Panic bar	3-20/032(pr) inc split spindle with PBE001		
	IA.		
N.			



#### LE180 Series

Automatic deadlocking escape lock for wooden doors

Suitable for fire doors

EN179 and EN1125 compliant

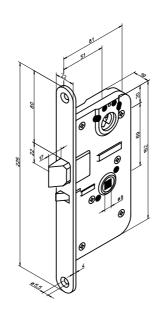
The lock is opened from outside with key only and from inside with lever handle, push pad or panic bar

#### **Features**

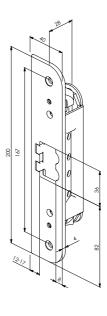
- Door pull function pull handle after turning cylinder
- Deadlocking, latchbolt protrudes 17 mm when door is closed
- No day use function











Strike Cylinder	LP711 CY037-PT-PC-DF				
	3-20/030 (single) / 60-219-PSS				
EN179 solution	PPE002				
		_ 4			
EN1125 solution					
Panic bar	PBE002		0   [	<b>→</b> 1	
	A				
NA.					





#### LE180 Series

Automatic deadlocking escape lock for wooden doors

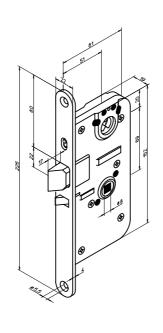
EN179 and EN1125 compliant

The lock is opened from outside with key only and from inside with lever handle, push pad or panic bar

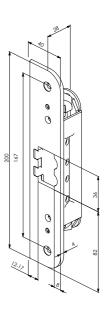
- Door pull function
- Deadlocking, latchbolt protrudes 17 mm when door is closed
- In day use latchbolt inside the lock case
- Not suitable for fire doors

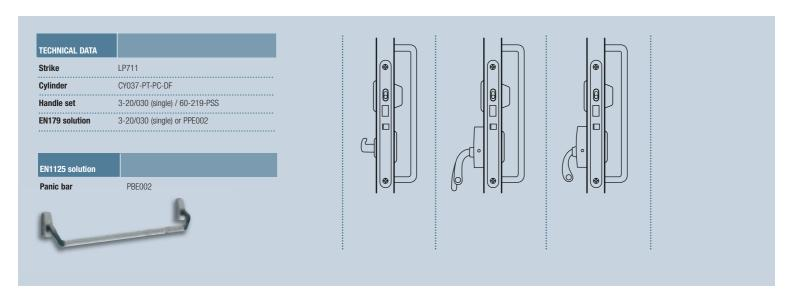














#### LE310 series

Automatic deadlocking escape lock for metal doors

EN179 & EN1125 compliant

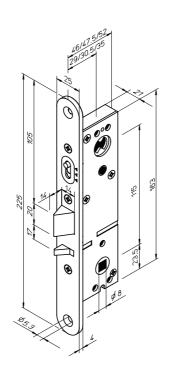
Suitable for fire doors

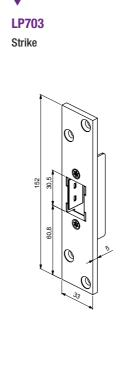
Lock is opened from outside with key only and from inside with lever handle, push bar or panic bar

- Lever handle function
- Split spindle
- Deadlocking, latchbolt protrudes 14 mm when door is closed
- In day use latchbolt protrudes 14 mm









trike ylinder	LP703 (inc) CY047-PT-PC-DF			
	3-20/0650 (pr) inc split spindle for 38-54mm door			
N179 solution	3-20/0650(pr) inc split spindle with PPE001			
N1125 solution				
anic bar	3-20/0650(pr) inc split spindle with PBE001	M	9 M	
	R.			



#### LE310 series

Automatic deadlocking escape lock for metal doors

EN179 and EN1125 compliant

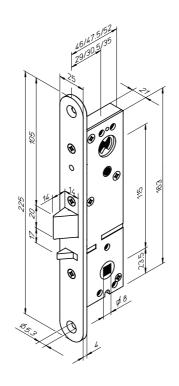
Suitable for fire doors

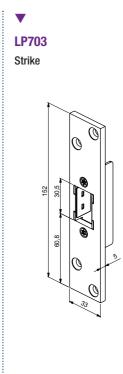
Lock is opened from outside with key only and from inside with lever handle, push bad or panic bar

- Door pull function
- Deadlocking, latchbolt protrudes 14 mm when door is closed
- No day use function









Cylinder	LP703 (inc) CY047-PT-PC-DF				
Handle set	3-20/0630				
	3-20/0630 or PPE003				
EN1125 solution Panic bar	PBE003	" "	- ""	" "	
	<u></u>				



#### LE310 series

Automatic deadlocking escape lock for metal doors

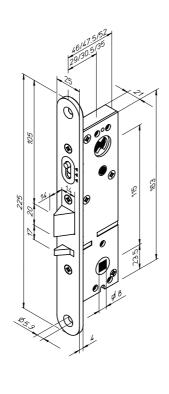
EN179 and EN1125 compliant

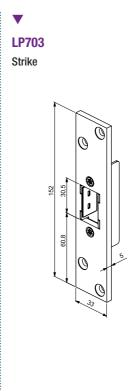
Lock is opened from outside with key only and from inside with lever handle, push bad or panic bar

- Door pull function
- Deadlocking, latchbolt protrudes 14 mm when door is closed
- In day use latchbolt inside the lock case









Strike Cylinder	LP703 (inc) CY047-PT-PC-DF	(				
landle set	3-20/0630	l				
EN179 solution	3-20/0630 or PPE003	C				
EN1125 solution						
Panic bar	PBE003		" "	11 11	"	
	IA.					
NA.						

#### Futura lever handles

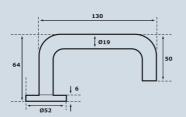
#### **Features**

- Meets the requirements of BS EN179 for escape levers
- Handle dimensions meet the requirements of the Disability Discrimination Act (1995) and Equality Act (2010)
- 'Return to door' design ideal for fire escape doors
- Fixing plates are made of stainless steel with 2 pairs of holes placed to suit DIN or Scandinavian standards
- Stainless steel tube, 1.25mm thick, to prevent overload of the lockcase, with no need for a support spring
- Supplied complete with relevant escutcheons, roses/plates and fixings



Lever on round rose

60-0219-PSS 60-0519-PSS

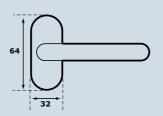


Narrow rose

60-1119-PSS



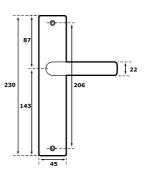


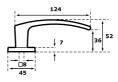


#### Abloy handles



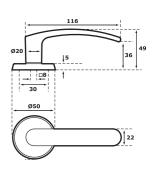






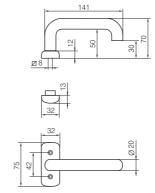






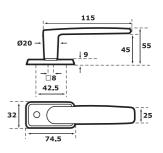
3-20/630









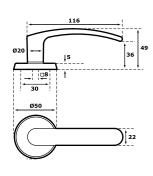


3-20/032

3-20/0650

## 6/004PZ+BL

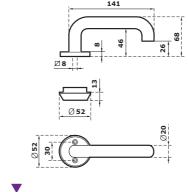




#### Presto lever handles

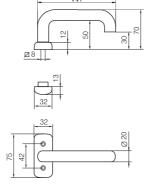
3-20/030

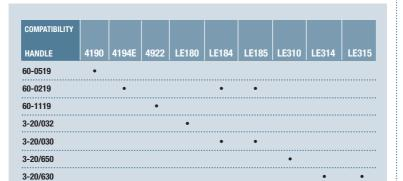




### 3-20/0630

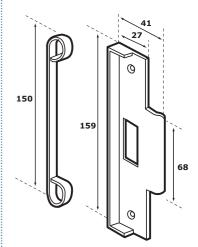






#### Rebate kits

REB 2 REB 1 12mm 12mm REB 3 **REB 8** 25mm 25mm



LOCKCASE	<b>REB1</b> 12mm	REB3 25mm
4190	•	•
4194	•	•
<b>4195</b>	•	•



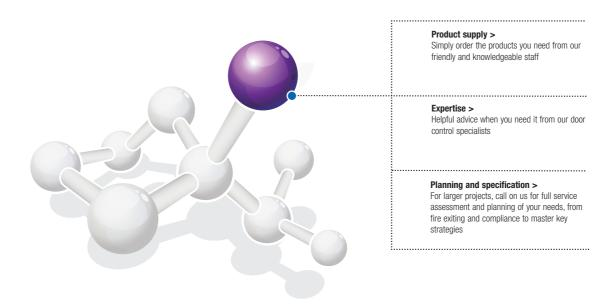


Abloy UK School Street Willenhall, West Midlands WV13 3PW Phone +44 (0)1902 364500 Fax +44 (0)1902 364501 Email sales@abloy.co.uk www.abloy.co.uk Direct line - Sales Office 0845 071 3844 (UK only) Direct line - Customer Services 0845 071 3855 (UK only)

Calls charged at local network rates

# From product supply through to planned and implemented door control solutions... it's in our DNA

We are the UK's leading experts on door locking and functionality. Our product range, including rim and mortice locks, connects like the molecular diagram below, to form complete, secure, compliant and lasting solutions trusted by organisations around the UK and Ireland for whom compromise is not an option.



Due to a continuous programme of development, Abloy UK reserves the right to make alterations without notice. For technical reasons connected with colour reproduction the colours shown may vary slightly from those of the product. All dimensions provided within this catalogue are approximate and for guidance only.

E. & O. E. For terms and conditions of sale, please refer to the current price list. Abloy UK markets high quality products and accessories for security applications. Our customer base provides solutions to a broad spectrum of public and private organisations throughout the UK and Ireland.











An ASSA ABLOY Group brand ASSA ABLOY